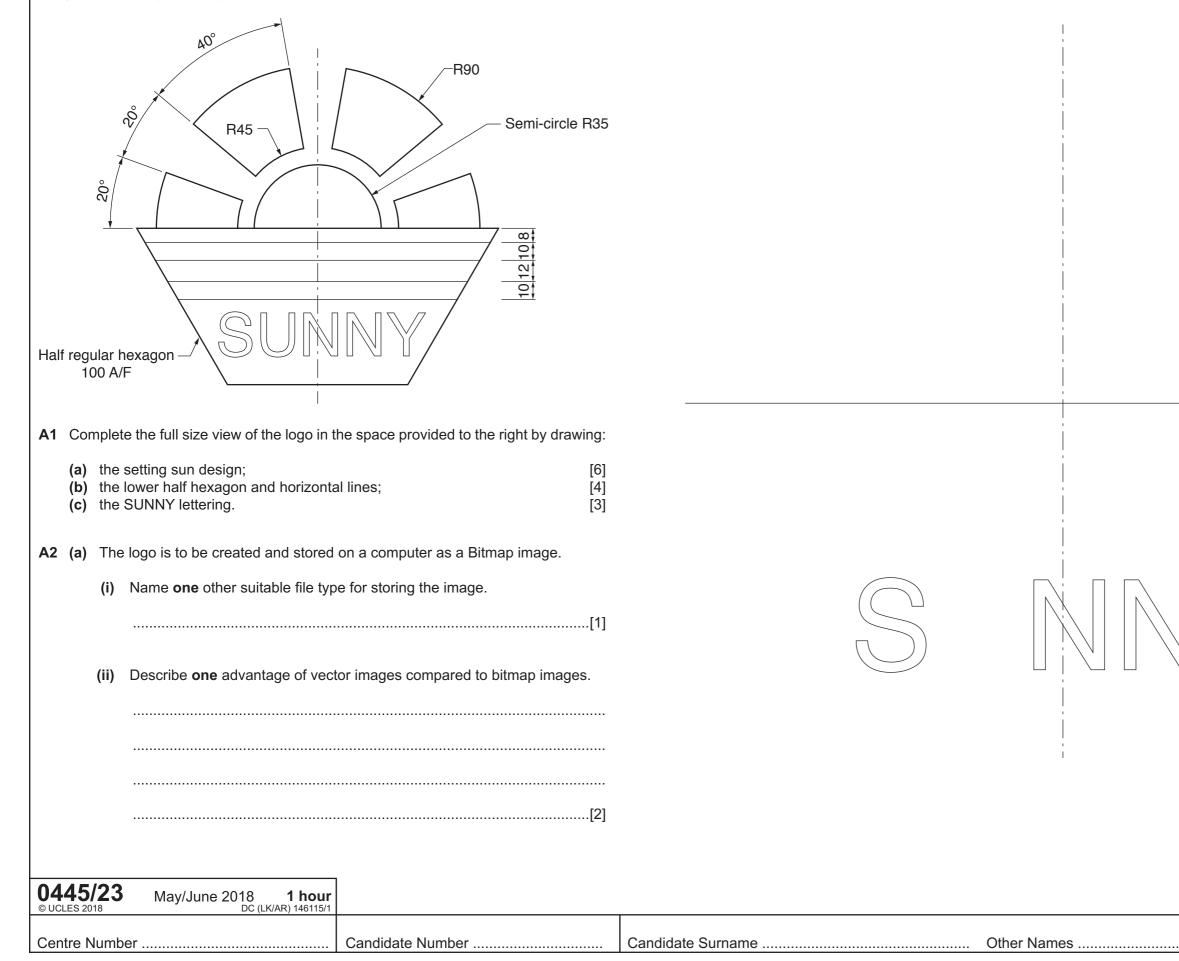
Section A

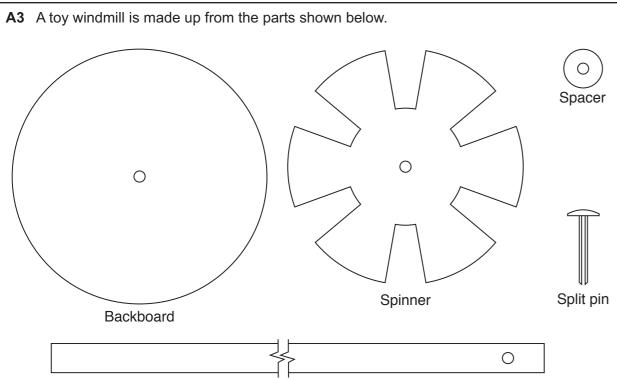
Answer all questions in this section.

A logo for a holiday company is shown below.



https://xtremepape.rs/

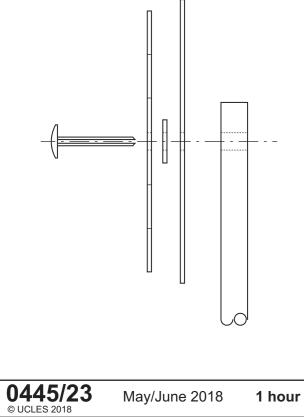
| | _ |
|------------|--------------------------|
| | |
| | |
| | |
| | For Examiner's use |
| | |
| | |
| [Turn over | Sheet 1 of 2 |





| Part | Sizes |
|-----------|------------------------|
| Backboard | 1mm thick card Ø130 |
| Spinner | 1mm thick card Ø120 |
| Spacer | 1mm thick card Ø30 |
| Handle | Ø15 dowel, 300 mm long |

The pieces are assembled as shown below.



Complete the exploded view of the windmill on the grid by freehand sketching:

| (a) | the backboard; | [2] |
|-----|----------------|-----|
| (b) | the spacer; | [2] |
| (c) | the handle. | [3] |

Do not include the thickness of the card.

